JYACHTS.

JD Yachts 80 The Esplanade Weymouth Dorset United Kingdom DT4 7AA

Tel: +44 (0)1305 766 504 sales@jdyachts.com



PRINCESS V52 ROCCO

GBP 549,950 INC TAX

MAIN CHARACTERISTICS

Year: 2015

Hull Colours: White

Lying: Portland, UK

Engine(s): 2 x 725 HP Diesel Volvo Penta D11

Hours: 490

Length: 16.61 m / 54' 6"

Beam: 4.450 m / 14' 7"

Draft: 1.140 m / 3' 9"

Weight: 23 tons

Fuel Capacity: 2000 litres / 440 gallons

Water Capacity: 364 litres / 80 gallons

Accommodation: 6 berths in 3 cabins

STANDARD SPECIFICATION

STANDARD EQUIPMENT

Power-assisted steering system

Bow thruster (120 kgf/265 lbf)

24v DC/240v AC electrical system

220v/240v generator (7Kw)

240v shore power with 80-amp float battery charger

Remote control electric anchor winch

Electro-hydraulic trim tabs

Autopilot

VHF with DSC R/T

Speed and distance log

Echo sounder with alarm

Remote control searchlight

Combination microwave/conventional oven/grill

Refrigerator with deep freeze compartment

Electric quiet flush toilets

Saloon LED TV/DVD/Radio/CD

Cockpit seating/dining area with sunbed conversion

Electrically operated sliding sunroof

Transom door Hot and cold transom shower Cockpit cover

DECK FITTINGS

Reversible electric anchor winch with foredeck and helm position controls

Self-stowing 20kg/44lb Delta anchor with 40m chain

Stemhead roller with automatic anchor launch and retrieve

Stainless-steel bow, stern and spring cleats

Stainless-steel pulpit and guardrails

Stainless-steel coachroof handrails

Foredeck hatch with integrated skylight

Stainless-steel rubbing band with rubber insert

Full set of IMCO navigation lights

Riding light

Remote control searchlight

Twin electric horns

Fuel and water fillers

COCKPIT

Self-draining

U-shaped seating/dining area (converts to sunbed)

Folding teak table

Overhead and low-level courtesy lights

Stainless-steel grabrails

Cockpit wetbar with sink, top loading coolbox, storage

Transom hatch to stern lazarette

Access hatch to engine room

220/240v shore support inlet in locker

Life raft locker

Electro-hydraulic raise/lower transom platform with integrated

swimming ladder

Transom door

Hot and cold shower

SALOON

U-shaped sofa

Dining table

Cocktail cabinet

Overhead downlighters

Electric opening roof

Triple stainless-steel framed sliding doors to cockpit

Opening window (port)

Radio/CD with saloon and cockpit speakers

Timber flooring

HELM POSITION

Twin helm seats with sit/stand facility

Full engine instrumentation

Fuel gauges

Single-lever engine controls

Rudder position indicator

Power-assisted steering system with auto tab control and adjustable

steering wheel

Remote control anchor winch

Trim tab controls with indicators

Autopilot

VHF with DSC R/T

Speed and distance log

Echo sounder with alarm

Remote control searchlight

High speed compass

Horn button

Chart table

Twin windscreen wipers

Windscreen freshwater pressure wash

Bilge pump controls with visual 'pump running' indicator (3)

GALLEY

Avonite (or similar) worktop

3 ring ceramic hob

Single stainless-steel sink with

Monobloc mixer tap

Combination microwave/conventional oven with grill

Refrigerator with freezer compartment

Storage cupboards, drawers and lockers

Timber-laid flooring

OWNER'S STATEROOM

Large double bed with drawers below

2 x Reading Lights

Wardrobe with shelves

Drawers and storage lockers

Overhead LED Lighting

Two-Seater Sofa

Fixed and opening portlight

Carpeted

OWNER'S EN-SUITE BATHROOM

Avonite worktop

Electric Flush Toilet

Wash basin with Monobloc mixer tap Separate shower cubicle Mirror Storage locker

FORWARD GUEST CABIN

Scissor/ Double berths
2 x Reading Lights
Mirrored Wardrobe
Deck hatch and fixed skylights with integrated fly screen and blind
Storage lockers
LED Ceiling Lights
Carpeted

GUEST EN-SUITE BATHROOM/ DAY HEAD

Wash basin with Monobloc mixer tap Electric Flush Toilet Separate shower cubicle Mirror Storage locker

STARBOARD GUEST CABIN

Twin berths
2 x Reading Lights
Bedside Table
Mirrored Wardrobe
4 x Storage Drawers
LED Ceiling Lights
Carpeted

POWER AND DRIVE SYSTEMS

Twin conventional engine installation driven through V drive gearboxes

Engine room lighting

Power-assisted steering

Trim tabs with indicators and auto tab function

Electronic engine controls

Engine room extractor fans with electronic time delay

Dripless shaft seals

ELECTRICAL SYSTEMS

24 Volt:

4 x heavy-duty batteries for engine starting

4 x heavy-duty auxiliary batteries

Engine alternators charge via split charge relays to isolate engine start

batteries from auxiliaries

80-amp 24v float battery charger

Battery paralleling system (for engine start back-up)

Remote battery master switches with control switch at main panel

Circuit breakers on all circuits

220/240 Volt:

7kW diesel generator with own starting battery and specially silenced exhaust

Shore support inlet

Generator/shore support change over switch

Power points in owner's cabin, forward guest cabin, galley (double)

and saloon

Polarity check system

Earth leakage safety trip

Shaver points in both bathrooms

FUEL SYSTEM

Twin fuel tanks (in NS8 marine grade alloy) with interconnection system

Fuel fillers on both side decks

High-capacity fuel filter/water trap

Remote fuel cocks in cockpit locker

Fuel gauges on helm console

WATER SYSTEM

Water heated by engine and 240v immersion heater Automatic water pump with filter Main circuit breaker at switch panel Water level gauge Deck filler

FIRE EXTINGUISHERS

Automatic fire extinguisher in engine room and generator space

BILGE PUMPS

Automatic electric bilge pumps with manual override (3 switches) in: engine room, forward accommodation and aft lazarette (3 in all)
High-capacity manual bilge pump with valve system and suction points in engine room and accommodation space

EXTRAS

- Reverse-Cycle Air Conditioning Throughout
- Side-Power Bow Thruster (with Remote Control)
- Side-Power Stern Thruster (with Remote Control)
- Onan Generator
- Hi-Lo Bathing Platform
- Teak Laid Bathing Platform
- Teak Laid Cockpit
- FLIR Nightvision Camera
- Upgraded Raymarine Navigation Equipment
- TracVision
- · Sunpads for Bow
- Cockpit Wetbar with Griddle, Sink & Coolbox
- 3 Cabin Model
- Scissor Berth Conversion to Forward Cabin
- Dishwasher to Galley
- Flatscreen TVs to all cabins
- · Fitted Blinds Throughout all Cabins, Heads and Saloon
- Carpet Liner to Saloon
- 2 x Upholstered Stools for Saloon Table
- · Additional Fridge to Saloon

OWNER COMMENTS

Antifouled, New Anodes and Polished April 2023 Engines Serviced July 2023






































































































































DISCLAIMER

Whilst every care has been taken in the preparation of these particulars, their accuracy is not guaranteed. They are intended as guides only and as such do not constitute a part of any contract. A prospective purchaser is advised to check all particulars and where appropriate and at his own expense to employ a qualified marine surveyor to carry out a survey and/or to have an engine trial conducted, which if conducted by us shall not imply any liability on our part. All dimensions, performance figures & range notes given are approximate and should be treated as a guide only. Pictures may be from a brochure or of a similar vessel. Engine hours shown are correct at the time of preparation of the particulars, but will vary with usage. Availability of specific vessels may be subject to change, we therefore recommend you call for confirmation. N.B. Ribs, dinghies, water toys and out-board engines are not included in the sale unless other wise stated.

+44 (0) 1305 766 504 SALES@JDYACHTS.COM © JD YACHTS 2002 - 2024. ALL RIGHTS RESERVED.



