JYACHTS.

JD Yachts 80 The Esplanade Weymouth Dorset United Kingdom DT4 7AA Tel: +44 (0)1305 766 504 sales@jdyachts.com



FAIRLINE TARGA 43

REHAB

GBP 179,950 INC TAX

MAIN CHARACTERISTICS

Year:	2004
Hull Colours:	Blue
Lying:	Portland, UK
Engine(s):	2 x 480 HP Diesel Volvo TAMD 75P EDC
Hours:	996
Length:	13.74 m / 45' 1"
Beam:	3.800 m / 12' 6"
Draft:	1.000 m / 3' 3"
Weight:	11 tons
Fuel Capacity:	1274 litres / 280 gallons
Water Capacity:	337 litres / 74 gallons
Accommodation:	4 berths in 2 cabins

STANDARD SPECIFICATION

STANDARD FEATURES

Horizontally and vertically adjustable helm seat with lift up semi-bolster section Tilt-adjustable steering wheel Reversible electric anchor winch Electra-hydraulic trim tabs with cathodic protection Echosounder and speedometer/distance log with sea water temperature read out VHF radio telephone Stereo radio/CD player with saloon and cockpit speakers Hot and cold water transom shower Wine and drinks cooler in cockpit 2 part cockpit hood on stainless steel frame converts to sun canopy and stows easily against GRP arch Bow Thruster Delta anchor 20 fathoms chain Horn

Wrap around, alloy framed, curved toughened glass windscreen Stainless steel rubbing strake

50 amp regulated battery charger

Hangar for concealed stowage of optional dinghy and outboard beneath aft sun deck

Sunbathing cushions in non-absorbent foam for aft sundeck Coloured hull top band

HULL

Designed by Bernard Olesinski and the Fairline design team Deep V forward; 18° deadrise aft Full length moulded spray deflectors Isophthalic gel coat backed by isophthalic resin-rich powder-bound glass mat All gel coat and glass fibre laid up by hand, with unidirectional and woven rovings Transverse and longitudinal strengthening stringers throughout hull Hull/deck join bolted and bonded Coloured hull top band

ELECTRICAL

All 240 volt and 12 volt circuits protected by circuit breakers on main electrical load control panel in saloon Isolating switches to all batteries

ENGINE MECHANICAL

Engine room soundproofing GRP engine access hatch with stainless steel pneumatic support struts Water cooled engine exhausts with silencers and side outlets Aerodynamically designed engine air intakes Automatic engine bay fire extinguishers Stainless steel shafts (TEMET) 4-blade contra-rotating Manganese Bronze propellers Manganese Bronze P brackets **Balanced** rudders Cathodic protection Automatic bilge pumps for engine bay and rudder bay with manual on override Electric engine bay fans Engine bay lights Sea cocks on all inlets/outlets below waterline All stern gear, engines, fuel tanks etc. electrically bonded Exhaust overheat warning system Dripless shaft seals

DECK

Stainless steel stemhead roller Delta anchor 20 fathoms chain Twin stainless steel fairleads and bow, spring and stern cleats Grab rail and cleat on each transom wing Stainless steel pulpit and pushpit Stainless steel rubbing strake Full set of IMCO navigation lights **Riding light** Water and fuel fillers Moulded non-slip deck surface Transom gate from cockpit to integral teak-laid bathing platform Hot and cold water transom shower Concealed transom ladder Recessed self-draining area on foredeck for optional coach roof sun cushions Remote control searchlight

COCKPIT

Self-draining C-shaped central dining area Liferaft stowage Folding table on height adjustable leg Cockpit bar with sink, hot and cold water, wine and drinks cooler, glass and bottle storage Stowage lockers under cockpit seats Aft sunbed with non-absorbent foam cushions Warp and fender stowage lockers under sunbed Transom gate Side deck access steps from both walkways Teak-laid floor throughout Two part cockpit hood, forward section converting to sun canopy **Drinks holders** Cockpit lights under GRP arch and in walkways Tonneau cover Heavy duty 12v socket

SALOON

'U' Shaped Upholstered Sofa Oval Table with Folding Leaves Underseat Storage High Level Cupboard/ Locker Storage Overhead Round Deck Hatch Opening Portholes (3)

GALLEY

Recessed two burner hob, with oven and grill 3 cu.ft. (85L) refrigerator with automatic 12v/240v change-over Sink and drainer with hot and cold mixer tap Solid worktop with sink and hob covers Microwave Two stainless steel portholes Halogen ceiling and worktop lights Cupboards and crockery stowage Lacquered cupboard doors Stainless steel grab rail Extractor fan

FORWARD CABIN

Double Berth Drawer Storage (beneath bed) Large Mirrored Headboard Hanging Locker Overhead Round Deck Hatch Opening Portholes (2) Direct Access to En-Suite

FORWARD CABIN EN-SUITE

Electric Flush Marine Toilet Shower with Screen Extractor Fan Wash Basin Storage Lockers Mirror

AFT CABIN

Twin Berths Drawer Storage (beneath bed) Mirrored Wardrobe Corner Sofa Overhead Lockers Opening Portholes (2)

DAY HEAD

Electric Flush Marine Toilet Shower Extractor Fan Wash Basin Storage Lockers

Mirror

EXTRAS

- Air Conditioning Throughout (3 units)
- Eberspacher Heating System with 7-day Timer
- ONAN Generator
- SidePower Bow Thruster
- SidePower Stern Thruster
- 110 V & 220 V Systems
- New Carpets Throughout
- Upgraded Cockpit Upholstery
- Upgraded Vacuflush Toilets
- Upgraded Fusion Sound System
- Electric Griddle to Cockpit
- Raymarine C120 Radar Plotter
- Raymarine Auto Pilot & Tri-data
- M2 Tracvision KVH TV
- Toshiba Flat Screen TV to Saloon
- Holding Tank
- Teak Laid Cockpit
- Teak Laid Bathing Platform

OWNER COMMENTS

Serviced March 2023 Coppercoat Antifouled 2020 New Battery Charger and 4 x New Batteries March 2023


















05/10/2024







05/10/2024







































05/10/2024





DISCLAIMER

Whilst every care has been taken in the preparation of these particulars, their accuracy is not guaranteed. They are intended as guides only and as such do not constitute a part of any contract. A prospective purchaser is advised to check all particulars and where appropriate and at his own expense to employ a qualified marine surveyor to carry out a survey and/or to have an engine trial conducted, which if conducted by us shall not imply any liability on our part. All dimensions, performance figures & range notes given are approximate and should be treated as a guide only. Pictures may be from a brochure or of a similar vessel. Engine hours shown are correct at the time of preparation of the particulars, but will vary with usage. Availability of specific vessels may be subject to change, we therefore recommend you call for confirmation. N.B. Ribs, dinghies, water toys and out-board engines are not included in the sale unless other wise stated.

+44 (0) 1305 766 504 SALES@JDYACHTS.COM © JD YACHTS 2002 - 2024. ALL RIGHTS RESERVED.





