FAIRLINE SQUADRON 68 RUBY TUESDAY

JYACHTS.

JD Yachts 80 The Esplanade Weymouth Dorset United Kingdom DT4 7AA Tel: +44 (0)1305 766 504 sales@jdyachts.com



FAIRLINE SQUADRON 68

RUBY TUESDAY

GBP 1,995,000 INC TAX

MAIN CHARACTERISTICS

Year:	2020
Hull Colours:	White
Lying:	Swanwick, UK
Engine(s):	2 x 1150 HP Caterpillar C18
Hours:	368
Length:	21.11 m / 69' 3"
Beam:	5.230 m / 17' 2"
Draft:	1.570 m / 5' 2"
Weight:	44 tons
Fuel Capacity:	3895 litres / 856 gallons
Water Capacity:	897 litres / 197 gallons
Accommodation:	8 berths in 4 cabins

STANDARD SPECIFICATION

DECK

Anchor chain locker Anchor winch Anchor winch controls Bathing platform ladder Black mesh windscreen covers Calibrated galvanised anchor chain (12mm, 80m) Carbon fibre nsign staff Deck wash outlets Fender (x8) Foredeck cup holders Foredeck seating & sunbeds Foredeck stowage lockers Fuel fillers Full set of IMCO navigation lights Hot & cold-water transom shower Moulded non-slip deck surface Remote control search light **Riding light**

Rigid swim ladder to bathing platform Self-stowing Delta®galvanised anchor (40kg) Stainless steel bow, spring & stern cleats Stainless steel bow fairleads Stainless steel handrails Stainless steel pulpit Teak laid bathing platform Stainless steel transom gates Twin horns Water filler Windscreen washers Windscreen wipers

LOWER HELM

USB socket Adjustable/tilt steering wheel Bilge pump switches with integral operating warning lights & audible alarms Bow thruster controls Controls for engine bay fire extinguisher system **Drinks holders** Electronic single-lever th rattle gear controls for port & starboard engines Glass Bridge incorporating full engine instrumentation; tachometers, fuel gauges, temperature gauges, audible alarms & rudder position indicator High speed magnetic compass f-Drive multifunction display Garmin 16' digital multi-function instrument system with colour display (1 screen as standard, second or third screens optional) Garmin autopilot Garmin VHF marine radio Garmin tri-data display Opening window Powered steering Red night-light illumination Remote anchor winch controls Search light controls Switches for navigation & ridin lights, windscreen wipers & engine room extractor fans Trim tab controls Twin independent helm & co-pilot seats

FLYBRIDGE & AMP; SECOND HELM

12V heavy duty weatherproof socket Adjustable/tilt steering wheel Adjustable bolstered helm seating

Bilge pump switches with integral operating warning lights & audible alarms Bow thruster controls Companion seating to helm Aft facing seating & tables Dedicated dining seating with dining table Drinks holders Electronic single lever throttle & gear controls for port & starboard engines Flybridge access hatch Flybridge bar with refrigerator, icemaker, sink & electric griddle Flybridge covers Fusion®amplifier remote display & speakers High speed magnetic compass Moulded non-slip deck surface Powered steering Radar arch/mast Remote anchor winch controls Remote control searchlight Repeat flybridge engine instrumentation, controls & electronics Stainless steel handrails Storage unit housing waste bin Teak laid oversize flybridge steps Teak table Trim tab controls USB socket VHF radio incorporating intercom Wind-deflecting screen with grab rail

FOREDECK

Recessed seating area with low level lighting Seating and sunbed cushions with luft track fitting Drinks holders Tonneau cover USB socket

ELECTRICAL SYSTEMS:

230 - 240V S0Hz All 240V, 24V & 12V circuits (where applicable) protected by circuit breakers with main electrical load control panel Dimmer switches Fire shutdown system Heavy duty circuit breakers Isolating switches to all batteries Onan®21.5 kW generator

12 Volt

Voltage dropper from domestic batteries

24 Volt
Batteries - 2 x heavy duty batteries exclusively for port engine starting
Batteries - 2 x heavy duty batteries exclusively for starboard engine starting
Batteries - 4 x heavy duty batteries wired in parallel supply for domestic services & port engine starting
Emergency battery coupling system permits each engine to start from opposite battery bank
240 Volt
Isolation summation transformer

Polarity check & earth leakage protection system Power points throughout the yacht (fed from shore power or generator) Regulated 80amp charger for domestic batteries Shore power supply Spare circuit breakers for optional equipment

COCKPIT

12V heavy duty weatherproof socket Access hatch to engine room Blue LED lighting to cockpit Boat hook Deck level lighting Drinks holders Fender stowage Flybridge steps Flybridge access hatch Fusion®RASO radio & remote control Life raft stowage Manual bilge pumps Mooring lines & stowage Teak laid floor throughout self-draining cockpit USB socket

INTERIOR DÉCOR

Choice of interior finishes selected by the Fairline Yachts Design Studio

HULL & AMP; CONSTRUCTION

Antifouling protection to hull Bow thruster Deep 'V' hull Design, layout & detailing by AM Yacht Design and the Fairline Yachts Design Studio Naval architecture by Vripack Extended sound-proofing between engine room and accommodation Feature windows with opening portholes Moulded spray deflectors Hull/deckjoint bolted & bonded Integrally moulded engine bearers Isophthalic gel coat backed b isophthalic resin-rich powder-bound glass mat Polyurethane foam cores throughout deck for strength & thermal insulation Resin infused, cored hull & liner with hand laid deck & components White hull

SALOON

50" Samsung®LCD TV Harman Kardon®2.1 with wireless connectivity Harman Kardon®wall mounted speakers Drinks cabinets with 8 lead crystal tumblers LED ceiling lights Random oak flooring Sliding patio door to cockpit Venetian blinds Fixed height dining table

GALLEY

Avonite®work surface Chopping board to sink infill Crockery stowage Electric induction hob Extractor fan China dinner service & cutlery set (6 place settings) Fire extinguisher First aid kit Fridge Freezer Integrated waste bin LED ceiling lights Random oak floor Stowage cupboards & drawers Sink with hot & cold mixer tap

LOBBY

Access to electrical control panel Access to day head Lighting to stair risers Storage unit

FORWARD CABIN

Bedside tables Double bed with storage drawers Escape hatch to foredeck with blind Feature windows with single opening porthole Full length mirror LED ceiling lights Reading lights Sprung mattress Venetian blinds Wardrobes with leather inlayed doors

FORWARD EN SUITE

Avonite®vanity unit with locker &basin with hot & cold pressurised water Random Oak®floor Electric silent-flush freshwater toilet Extractor fan Feature window with opening porthole Full set of bathroom fittings Full standing height shower with hinged door Mirror Shower tray automatic pump-out system Stowage locker Towel rail & Towel set Venetian blind

MASTER CABIN

40" Samsung®LCD TV Bedside tables King size bed with interior sprung mattress & storage drawers Feature windows with opening portholes Full-height standing head room Fusion®audio system with wireless connectivity Harman Kardon®wall mounted speakers LED ceiling lights Reading lights Upholstered bedhead Vanity unit/bureau with chair Venetian blinds Wardrobes with mirrored doors

MASTER EN SUITE

Avonite®vanity unit with locker & twin basins with hot & cold pressurised water

Random Oak®floor LED ceiling lights Mirror Overhead lockers Shower tray automatic pump-out system Towel rail & Towel set Venetian blind

STARBOARD GUEST CABIN

Bedside table Drawers under bed Feature window with single opening porthole Full length berths (x 2) with interior sprung mattresses Full length mirror LED ceiling lights Reading lights Venetian blind Wardrobe with leather inlay door

STARBOARD GUEST CABIN EN SUITE

Avonite®vanity unit with locker &basin with hot & cold pressurised water Random Oak®floor Electric silent-flush freshwater toilet Extractor fan Feature window with opening porthole Full set of bathroom fittings Full standing height shower with hinged door Mirror Shower tray automatic pump-out system Stowage locker Towel rail & Towel set Venetian blind

PORT GUEST CABIN

Full length bunks (x 2) with interior sprung mattresses Full length mirror LED ceiling lights Opening porthole Reading lights Venetian blind Wardrobe

DAY HEAD

Avonite®vanity unit with locker &basin with hot & cold pressurised

water

Electric silent-flush freshwater toilet Feature window with opening porthole Full set of bathroom fittings LED ceiling lights Mirror Random Oak®floor Towel rail Towel set

AFT UTILITY ROOM

LED ceiling lights Power points Timber flooring Wet hanging area

AFT CREW CABIN

220V/240V shaving point Access to en-suite bathroom Aft crew cabin access from platform with stairs Air conditioning Opening porthole with fly screen Electric silent-flush freshwater toilet Fire extinguisher Full standing height shower with hinged floor tray LED ceiling lights Mirror Onefold-up berth & one fixed berth with drawers below Power points Random Oak®floor Shower proof curtains Sink with hot & cold mixer tap

ENGINES & AMP; STERNGEAR

Access the rough cockpit hatch Automatic bilge pumps for forward bilge, engine bay & rudder bay with manual 'on' override Automatic engine room fire extinguisher system with warnings at both helms Dripless shaft seals Electric engine room fans Electric trim tabs with cathodic protection Engine room lights Engine room soundproofing Exhaust overheat warning system High capacity emergency manual bilge pump system

Manganese bronze 'P' brackets Manganese bronze propellers contra rotating Seacocks on all inlets/outlets below waterline Water cooled engine exhausts with through hull outlets

FUEL SYSTEM

Changeover valve system to permit each engine to draw fuel from & return fuel to either tank Emergency fuel shut off valves High capacity water separators & fuel filters Twin alloy fuel tanks

FRESHWATER SYSTEM

Automatic, pressurised supply 80 litre calorifier hot water system Water tank

BLACK WASTE

Holding tank (400 litres) with electronic macerator pump-out

AIR CONDITIONING

Chilled water high capacity system Screen demist vents linked to air conditioning

AIR CONDITIONING

Chilled water high capacity system Screen demist vents linked to air conditioning

EXTRAS


- 2 x additional 16" GPS Map 8416 multifunction displays to lower helm
- 4 x Lumishore underwater transom lights (dual colour)
- 32" TV to forward cabin, 24" TV to starboard cabin, with Fusion radio & wireless connectivity
- Aft deck Lewmar mooring capstans
- Cockpit canopy in Charcoal Supreme, with integrated windows & door
- Chocks & pad-eyes on bathing platform for stowage of Williams 345
- Low hours 2021 Williams 345 tender
- Bespoke engine room storage shelving.
- Conduit & pull cord
- Crew cabin fit out, including glazing feature, twin berths, toilet, shower, sink, wardrobe, black waste tank & air conditioning
- Deck wash outlets to foredeck & transom
- Dishwasher slimline
- Dummy domes to hardtop
- · Flyscreens to all opening windows
- Fusion stereo with wireless connectivity & speakers to foredeck
- Garmin AIS transponder
- Garmin camera in engine room and two aft mooring view cameras port and stbd view.
- Garmin open array radar
- Hydraulic bimini to flybridge with integral LED lighting array in Charcoal Linen supreme
- Interior mood lighting upgrade includes 2 bedside table lamps to master cabin sideboard, feature mood lights throughout &
- dimmer switches to interior lights
- Proportional electronic bow & stern thruster
- Master Cabin sofa
- Saloon Settee Brand new (x2) with material fabric and built in storage under cushions.
- Safe with digital keypad
- Seakeeper 16 gyroscopic stabiliser
- Teak laid flybridge flooring
- Teak laid side decks
- Toilet/bidet to all ensuites including crew cabin
- Timber Walnut Gloss
- White mood lighting to side decks, with white pop-up lights to foredeck seating area & illuminated cockpit steps, foredeck cockpit & flybridge seating
- Custom
- Infill cushions starboard cabin
- · Washer/Dryer to crew cabin under forward bed
- 2x solid teak directors chairs
- Wi-Fi dome (Glomex antenna)
- Master Cabin bed 1.67m wide
- Griddle to flybridge bar unit (no icemaker)
- Icemaker to saloon sideboard
- Wine cooler to saloon sideboard
- Heated towel rail to master cabin head
- Extended dining table to saloon Hi / Lo electric operation

- Port side sofa (wicker), starboard side sofa (wicker) and master cabin sofa (wicker)
- Watermaker 180 ltr / hr capacity, brand new never used











































DISCLAIMER

Whilst every care has been taken in the preparation of these particulars, their accuracy is not guaranteed. They are intended as guides only and as such do not constitute a part of any contract. A prospective purchaser is advised to check all particulars and where appropriate and at his own expense to employ a qualified marine surveyor to carry out a survey and/or to have an engine trial conducted, which if conducted by us shall not imply any liability on our part. All dimensions, performance figures & range notes given are approximate and should be treated as a guide only. Pictures may be from a brochure or of a similar vessel. Engine hours shown are correct at the time of preparation of the particulars, but will vary with usage. Availability of specific vessels may be subject to change, we therefore recommend you call for confirmation. N.B. Ribs, dinghies, water toys and out-board engines are not included in the sale unless other wise stated.

+44 (0) 1305 766 504 SALES@JDYACHTS.COM © JD YACHTS 2002 - 2024. ALL RIGHTS RESERVED.





