# JYACHTS.

JD Yachts 80 The Esplanade Weymouth Dorset United Kingdom DT4 7AA

Tel: +44 (0)1305 766 504 sales@jdyachts.com



PRINCESS V52
MORE FEELING

EUR 579,000 INC TAX

# MAIN CHARACTERISTICS

Year: 2012

Hull Colours: Grey

Lying: Gryts Varv, Sweden

Engine(s): 2 x 670 HP Diesel Volvo D11-670

Hours: 710

Length: 16.40 m / 53' 10"

Beam: 4.220 m / 13' 10"

Draft: 1.090 m / 3' 7"

Weight: 23 tons

Fuel Capacity: 2000 litres / 440 gallons

Water Capacity: 364 litres / 80 gallons

Accommodation: 6 berths in 3 cabins

# STANDARD SPECIFICATION

#### STANDARD EQUIPMENT

Power-assisted steering system

Bow thruster (120 kgf/265 lbf)

24v DC/240v AC electrical system

220v/240v generator (7Kw)

240v shore power with 80-amp float battery charger

Remote control electric anchor winch

Electro-hydraulic trim tabs

Autopilot

VHF with DSC R/T

Speed and distance log

Echo sounder with alarm

Remote control searchlight

Combination microwave/conventional oven/grill

Refrigerator with deep freeze compartment

Cockpit wetbar including sink and top loading coolbox

Electric quietflush toilets

Saloon LED TV/DVD/Radio/CD

Teak-laid transom platform/cockpit deck/stairs to side decks

Cockpit seating/dining area with sunbed conversion Electrically operated sliding sunroof Electro-hydraulic raise/lower transom platform Transom door Hot and cold transom shower Cockpit cover

#### **DECK FITTINGS**

Reversible electric anchor winch with foredeck and helm position controls

Self-stowing 20kg/44lb Delta anchor with 40m chain

Stemhead roller with automatic anchor launch and retrieve

Stainless-steel bow, stern and spring cleats

Stainless-steel pulpit and guardrails

Stainless-steel coachroof handrails

Foredeck hatch with integrated skylight

Stainless-steel rubbing band with rubber insert

Full set of IMCO navigation lights

Riding light

Remote control searchlight

Twin electric horns

Fuel and water fillers

# **COCKPIT**

Self-draining

U-shaped seating/dining area (converts to sunbed)

Folding teak table

Overhead and low level courtesy lights

Tonneau cover

Stainless-steel grabrails

Cockpit wetbar with sink, top loading coolbox, storage

Transom hatch to stern lazarette

Access hatch to engine room

220/240v shore support inlet in locker

Life raft locker

Electro-hydraulic raise/lower transom

platform with integrated swimming ladder

Transom door

Hot and cold shower

#### **HELM POSITION**

Twin helm seats with sit/stand facility Full engine instrumentation

Fuel gauges

Single-lever engine controls

Rudder position indicator

Power-assisted steering system with auto tab control and adjustable

steering wheel

Remote control anchor winch

Trim tab controls with indicators

Autopilot

VHF with DSC R/T

Speed and distance log

Echo sounder with alarm

Remote control searchlight

High speed compass

Horn button

Chart table

Twin windscreen wipers

Windscreen freshwater pressure wash

Bilge pump controls with visual 'pump running' indicator (3)

## **UPPER SALOON**

U-shaped sofa

Dining table

Cocktail cabinet

Overhead downlighters

Electric opening roof

Triple stainless-steel framed sliding doors to cockpit

Opening window (port)

Radio/CD with saloon and cockpit speakers

Timber flooring

## **GALLEY**

Avonite (or similar) worktop

3 ring ceramic hob

Single stainless-steel sink with

Monobloc mixer tap

Combination microwave/conventional oven with grill

Refrigerator with freezer compartment

Storage cupboards, drawers and lockers

Timber-laid flooring

#### **ACCOMMODATION**

All cabins feature opening portholes and 240v power points
All bathrooms feature electric quietflush toilets and 240v shaver points

#### **OWNER'S STATEROOM**

Large double bed with drawers below Wardrobe with shelves
Drawers and storage lockers
Overhead and individual berth lights
Sofa
Fixed and opening portlight

## **EN-SUITE BATHROOM**

Avonite worktop
Wash basin with Monobloc mixer tap
Separate shower cubicle
Mirror
Storage locker

## **FORWARD GUEST CABIN**

Scissors berths (double/single conversion)
Wardrobe
Deck hatch and fixed skylights with integrated fly screen and blind
Storage lockers
Downlighters and individual berth lights forward

## **EN-SUITE BATHROOM**

Wash basin with Monobloc mixer tap Separate shower cubicle Mirror Storage locker

#### **POWER AND DRIVE SYSTEMS**

Twin conventional engine installation driven through V drive gearboxes
Engine room lighting
Power-assisted steering

Trim tabs with indicators and auto tab function

Electronic engine controls

Engine room extractor fans with electronic time delay

Dripless shaft seals

## **ELECTRICAL SYSTEMS**

24 Volt:

4 x heavy-duty batteries for engine starting

4 x heavy-duty auxiliary batteries

Engine alternators charge via split charge relays to isolate engine start batteries from auxiliaries

80-amp 24v float battery charger

Battery paralleling system (for engine start back-up)

Remote battery master switches with control switch at main panel

Circuit breakers on all circuits

220/240 Volt:

7kW diesel generator with own starting battery and specially silenced exhaust

Shore support inlet

Generator/shore support change over switch

Power points in owner's cabin, forward guest cabin, galley (double)

and saloon

Polarity check system

Earth leakage safety trip

Shaver points in both bathrooms

#### **FUEL SYSTEM**

Twin fuel tanks (in NS8 marine grade alloy) with interconnection system giving 440 gallons/528 US gallons/ 2000 litres capacity Fuel fillers on both side decks
High-capacity fuel filter/water trap
Remote fuel cocks in cockpit locker
Fuel gauges on helm console

#### **WATER SYSTEM**

Water capacity totalling 80 gallons/96 US gallons/364 litres including 11 gallon/13 US gallon/50 litre hot water calorifier Water heated by engine and 240v immersion heater Automatic water pump with filter Main circuit breaker at switch panel Water level gauge Deck filler

### FIRE EXTINGUISHERS

Automatic fire extinguisher in engine room and generator space

## **BILGE PUMPS**

Automatic electric bilge pumps with manual override (3 switches) in: engine room, forward accommodation and aft lazarette (3 in all) High-capacity manual bilge pump with valve system and suction points in engine room and accommodation space

# **3RD CABIN LAYOUT**

Two single berths
Wardrobe with shelf
Drawers
Storage lockers
Downlighters and individual berth lights

# **EXTRAS**


- Air Conditioning
- Eberspacher Heating Throughout
- Yacht Controller
- SidePower Bow Thruster
- SidePower Stern Thruster
- Hi-Lo Hydraulic Bathing Platform
- Onan Generator 7KW
- Glomex Webboat WiFi
- AIS
- BOSE Sound System to Saloon
- Heated Towel Rails to both Heads
- Teak Laid Bathing Platform
- Teak Laid Cockpit
- Windlass to Bow & Stern
- Pilot & Co-Pilot Seats Re-Upholstered (2020)
- Cockpit Seating Re-Upholstered in Nirox (2020)
- Cockpit Sofa Re-Upholstered (2020)



















































































# **DISCLAIMER**

Whilst every care has been taken in the preparation of these particulars, their accuracy is not guaranteed. They are intended as guides only and as such do not constitute a part of any contract. A prospective purchaser is advised to check all particulars and where appropriate and at his own expense to employ a qualified marine surveyor to carry out a survey and/or to have an engine trial conducted, which if conducted by us shall not imply any liability on our part. All dimensions, performance figures & range notes given are approximate and should be treated as a guide only. Pictures may be from a brochure or of a similar vessel. Engine hours shown are correct at the time of preparation of the particulars, but will vary with usage. Availability of specific vessels may be subject to change, we therefore recommend you call for confirmation. N.B. Ribs, dinghies, water toys and out-board engines are not included in the sale unless other wise stated.

+44 (0) 1305 766 504 SALES@JDYACHTS.COM © JD YACHTS 2002 - 2024. ALL RIGHTS RESERVED.



