JYACHTS.

JD Yachts 80 The Esplanade Weymouth Dorset United Kingdom DT4 7AA

Tel: +44 (0)1305 766 504 sales@jdyachts.com



SUNSEEKER 88 YACHT SHINE

GBP 2,095,000 EX TAX

MAIN CHARACTERISTICS

Year: 2011

Hull Colours: White

Lying: Corfu, Greece

2 x 1902 HP Diesel CATERPILLAR C32 Engine(s):

ACERT

Hours: 2544

Length: 26.87 m / 88' 2"

6.220 m / 20' 5" Beam:

Draft: 3.300 m / 10' 10"

Weight: 79 tons

Fuel Capacity: 7500 litres / 1648 gallons

Water Capacity: 1500 litres / 330 gallons

Accommodation: 10 berths in 4 cabins

STANDARD SPECIFICATION

PRINCIPAL FEATURES

Air conditioning

Hydraulic lifting platform

Electric winch and capstan at bow with foredeck controls

Manual side opening helm and galley access doors

Hot and cold swimming shower at stern

Power-assisted steering

Flybridge wetbar with sink, ice maker, fridge and griddle

Flatscreen televisions and DVD/CD player in all guest cabins and crew mess

Surround-sound system DVD/CD/radio in saloon and master

stateroom

iPod docking station in main saloon

Aft cockpit bar unit

Electric refrigerator/freezer with ice maker

Ceramic hob, microwave/oven and dishwasher

Electronic depth and speed displays

Radar/chart plotter with GPS

Autopilot

VHF radio (dual station)

Hot and cold water system

Fresh water pump

Toilet system with holding tank

Automatic fire extinguishing system for engine room

Automatic bilge pumps

Slow speed generators with silent exhausts

Fire detection system

AC shorepower/battery charger

Bow thruster

Stern thruster

Trim tabs

Remote controlled spotlight at bow

Deckwash with outlets forward, aft and flybridge

Fresh water marina connection

Teak bathing platform and steps

Teak side decks

Teak cockpit floor

Screen demisters

Stern winches

CONSTRUCTION

Hand-laid GRP

Gel coat including stripes

Vinylester skin coat with powderbound mat

Stitched multi-axial reinforced single skin bottom

Balsa cored hull topsides

PVC foam cored deck and superstructure

Hull stiffened with longitudinal stringers supported by transverse

bulkheads and floors

FLYBRIDGE

Self draining cockpit

Acrylic deflecting spray screen

Seating areas

Storage lockers under seating

Teak dining tables (natural finish) with GRP bases

Upholstered sunbathing area forward

Stainless steel aft safety rails

Glass holders

Wetbar unit

Sink in wetbar unit

Ice maker in wetbar unit

Fridge in wetbar unit

Ceramic electric griddle in wetbar unit

Deckwash outlet

Low-level flybridge lighting 24v

Radar arch structure

Radar chair with navigation light assembly

Overhead lighting on underside of radar arch 24v

Two pairs marine speakers (connected to dedicated CD/radio in saloon & controlled by remote keypad at flybridge helm)

FLYBRIDGE HELM

Two helm seats

Hydraulic steering

Duplicate engine controls

Analogue engine instrumentation

Autopilot repeater

Radar/chart plotter with GPS repeater

Depth and speed multi display

VHF second station

Remote spotlight control

Magnetic compass

Steering indicator

Trim tab control

Horn control

Radio/CD remote keypad

Waterproof plug and socket 12v

DECK

Fittings all in 316 stainless steel and chromed bronze

Pair stainless steel bow cleats and fairleads

Stainless steel spring cleats with chafing bars

Pair stern cleats and fairleads

Stainless steel pulpit and cockpit rails

Stainless steel fendering with rubber insert

Stainless steel bow roller with anchor stop and devil's claw

Single electric windlass (Lewmar V8) 24v, starboard side, foredeck control only

Single electric capstan (Lewmar C4) 24v, port side, foredeck control only

Anchor 80kg claw-type (galvanised)

Anchor chain 100 metres/328 feet (12mm diameter, galvanised)

Stainless steel bow plate

Deckwash with outlets forward and aft

Chain locker

Curved direct glazed safety glass windscreen

Pantograph windscreen wipers and washers

Fresh-water filler

Fuel fillers port and starboard

IMCO navigation lights

Remote controlled spotlight at bow

Low-level courtesy lights on side decks 24v

Skylight from VIP stateroom

Bow seat

Bow sunbathing pad

Bow teak table top (natural finish)

Glass holders

AFT COCKPIT

Teak laid cockpit floor

Self-draining

Stairs to flybridge with teak treads

Aft fixed bench seating

Teak table (natural finish) with folding leaves on GRP base

Stern safety gates

Engine room access hatch

2 x stern capstan winches (Lewmar C4)

24v and fairleads

Overhead cockpit lights 24v

Low-level courtesy lights 24v

Pair marine speakers connected to saloon

AV system with Bose PMCII remote

Wetbar unit

Coolbox in wetbar unit

Rubbish bin in wetbar unit

BATHING PLATFORM

Teak-laid hydraulic lifting bathing platform (maximum lifting capacity

650kgs/1433lbs, maximum tender weight 550kgs/1212lbs)

Stairs to aft cockpit with teak treads

Foldout stainless steel swimming ladder

Hot and cold hand-held swimming shower

Fresh-water marina connection

Television and telephone marina connection

Access to crew quarters

Dockside AC connection 1 x 100 amp

Glendinning Cablemaster

Euro spec only: 5m hydraulic telescopic passerelle

SALOON AND DINING

Stainless steel framed sliding patio door to aft cockpit

Patio door curtains with tie back

Sofa seating

Armchair

Coffee table

Scatter cushions

LCD flatscreen television (42") on rise and fall

DVD/CD/radio surround sound system with five speakers and sub woofer (Bose 28)

iPod docking station connected to surround sound system

Control head for flybridge CD/radio

Air conditioning

Side windows with blinds

Drinks cabinet with glassware stowage for eight (8 x Champagne, 8 x

whisky, 1 x decanter)

Halogen overhead lighting 24v

Double AC sockets

Sensor connected to fire detection system

Telephone point (aft starboard side)

2 x table lamps

Dining table

8 x free standing dining chairs

Storage cupboards

Fitted carpet

Access forward to main helm position

Door leading to galley

Stairs leading to master stateroom and two guest cabins

GALLEY

American style fridge/freezer with icemaker

4-ring ceramic hob AC

Hob extractor AC

Slimline dishwasher AC

Stainless steel sink

Hot and cold water

Side window with blind

Storage consisting of cupboards, drawers and top-box lockers

Halogen overhead lighting 24v

Lighting under top box lockers 24v

Double AC sockets

Sensor connected to fire detection system

Air conditioning

Door to saloon area

Manual side opening door to port side deck

Microwave/oven AC

MAIN HELM CONSOLE AND OBSERVATION AREA

2 x upholstered helm seats with electric operation

Console with walnut effect fascia

Hydraulic power steering

Steering wheel

Radar/chart plotter with GPS

Autopilot

Depth and speed displays

VHF radio dual station

Magnetic compass

Horn control

Switch panels

Remote spotlight control

Trim tab controls

Rudder indicator

Analogue engine instrumentation

Fresh water gauge

Fuel gauge

Cigar lighter

Main control and monitoring panel (AC/DC) with generators control

Monitoring panel for fire detection system

Windscreen wiper and washer controls

Glass holder

Screen demister

Manual side opening door to starboard side deck

Sofa seat on port side

Air conditioning

Halogen overhead lighting 24v

Fitted carpet

Double AC sockets (port side)

2 x telephone points (port side)

Staircase forward leading to VIP stateroom

FORWARD VIP STATEROOM

Stairs leading from main helm area

Double berth

Foam mattress for berth

Storage beneath berth

Drawers in berth end

Bedside lights 24v

Dressing table

Stool for dressing table

Sofa

Air conditioning

LCD flatscreen television (42") on bulkhead

DVD/CD player with two speakers

Halogen overhead lighting 24v

Two fixed portholes on each side with blind

Skylight with blind

Double AC socket

Fitted carpet

Sensor connected to fire detection system

2 x telephone points (port bedside and dressing table)

Doors to en suite and walk-in wardrobe

FORWARD VIP WALK-IN WARDROBE

Hanging rails

Drawers

Shelves

Full-length mirror

Halogen overhead lighting 24v

AC socket

Fitted carpet

Door to stateroom

FORWARD VIP EN SUITE

Tecma toilet 24v

Vanity top and flooring

Large ceramic washbasin

Taps and accessories (toothbrush and glass holder, soap dispenser,

towel rails and towels)

Separate shower compartment

Acrylic folding shower door

Air conditioning outlet

Extractor fan

Mirrored vanity unit

Shelved cupboard

Halogen overhead lighting 24v

Opening porthole with mosquito screen and venetian blind

Shaver socket 240/110v

Door to stateroom

LOWER DECK LOBBY

Stairs leading down from main deck

saloon area

Halogen overhead lighting 24v

AC socket

Fitted carpet

Large bilge access hatch

Sensor connected to fire detection system

Doors leading to lower deck guest accommodation (excluding forward

VIP stateroom)

MIDSHIPS MASTER STATEROOM

Double berth

Foam mattress for berth

Storage beneath berth

Drawers in berth end and sides

Bedside units with storage

Bedside lights 24v

Dressing table

Pouffe for dressing table

Sofa

Air conditioning

Halogen overhead lighting 24v

Table lamp

Organic porthole arrangement with blind on each side (outer two portholes openable with mosquito screens)

Double AC sockets

2 x telephone points (dressing table and starboard bedside table)

LCD flatscreen television (42") on bulkhead

DVD/CD/radio surround system with two speakers and sub woofer

(Bose 321)

Fitted carpet

Escape hatch on forward bulkhead

Doors to en suite and walk-in wardrobe

MIDSHIPS MASTER WALK-IN WARDROBE

Hanging rails

Drawers

Shelves

Full length mirror

Halogen overhead lighting 24v

AC socket

Fitted carpet

Door to stateroom

MIDSHIPS MASTER EN-SUITE

Tecma toilet 24v

Bidet

Vanity top and flooring

Large ceramic washbasin

Taps and accessories (toothbrush and glass holder, soap dispenser,

towel rails and towels)

Separate shower compartment

Acrylic folding shower door

Extractor fan

Air conditioning outlet

Mirror

Halogen overhead lighting 24v

Opening porthole with mosquito screen

and venetian blind

Shaver socket 240/110v

Door to stateroom

AFT STARBOARD GUEST CABIN

Two single berths

Pullman Bunk

Foam mattresses for berths

Under berth stowage

2 x reading lights 24v

Wardrobe

Air conditioning

Halogen overhead lighting 24v

Organic porthole arrangement with blind (outer two portholes

openable with mosquito screens)

Double AC socket

Sensor connected to fire detection system

LCD flatscreen television (19")

DVD/CD player with two speakers

Telephone point

Fitted carpet

Doors to en suite and lobby

AFT STARBOARD EN-SUITE

Tecma toilet 24v

Vanity top and flooring

Washbasin

Taps and accessories (toothbrush and glass holder, soap dispenser,

towel rails and towels)

Separate shower compartment

Acrylic folding shower door

Extractor fan

Air conditioning outlet

Vanity unit

Shelved cupboard

Halogen overhead lighting 24v

Opening porthole with mosquito screen and venetian blind

Shaver socket 240/110v

Door to guest cabin

AFT PORT GUEST CABIN

Two single berths

Pullman Bunk

Foam mattresses for berths

Under berth stowage

2 x reading lights 24v

Wardrobe

Air conditioning

Halogen overhead lighting 24v

Organic porthole arrangement with blind (outer two portholes

openable with mosquito screens)

Double AC socket

Sensor connected to fire detection system

LCD flatscreen television (19")

DVD/CD player with two speakers

Telephone point

Fitted carpet

Doors to en suite and lobby

AFT PORT EN-SUITE

Tecma toilet 24v

Vanity top and flooring

Washbasin

Taps and accessories (toothbrush and glass holder, soap dispenser,

towel rails and towels)

Separate shower compartment

Acrylic folding shower door

Extractor fan

Air conditioning outlet

Vanity unit

Shelved cupboard

Halogen overhead lighting 24v

Opening porthole with mosquito screen and venetian blind

Shaver socket 240/110v

Door to guest cabin

AFT CREW MESS

Access door from stern

Sink with tap

Worktop with undercounter storage

Air conditioning

Small microwave

Undercounter fridge

AC sockets

Washer/dryer AC

Telephone point

Sensor connected to fire detection system

Halogen overhead lighting 24v

Opening porthole with mosquito screen and venetian blind

Seating area

Table

LCD flatscreen television (19")

DVD/CD with two speakers

Non slip safety flooring

Doors to crew cabins and crew toilet/shower

Watertight door to engine room

CREW CABIN

2 x Twin bunk berths

Foam mattresses for berths

Reading lights 24v

Air conditioning

Wardrobe

Full length mirror on back of cabin door

Halogen overhead lighting 24v

Double AC socket

Telephone point

Sensor connected to fire detection system

CD/radio with two speakers

Fitted carpet

Opening porthole with mosquito screen and curtains

Door to crew mess

EXTRAS

- 3 X 24-Inch Garmin GPSMAP Touchscreen Chartplotters to Lower Helm
- 2 X 9-Inch Garmin GPSMAP Touchscreen Displays to Lower Helm
- 2 X 12-Inch Garmin GPSMAP Touchscreen Chartplotters to Upper Helm
- 2 X 9-Inch Garmin GPSMAP Touchscreen Displays to Lower Helm
- · Garmin Dash Mounted Remote Controls for both Helm Stations
- Garmin Panoptix 3D Sonar
- Open Array Radar Scanner
- · Garmin Autopliot Head Units to both Helm Stations
- · Garmin MFD to both Helm Stations
- · Garmin VHF to both Helm Stations
- TRAC Fin Stabilisers
- TRAC Hydraulic Bow & Stern Thrusters
- Opening Flybridge Hardtop
- Underwater lights Aqualuma Series 6 white LED
- Watermaker
- Ice Maker to Cockpit Wetbar
- Ice Maker to Flybridge Wetbar
- Wine Fridge to Saloon
- Washing Machine to Crew Quarters
- Dishwasher to Galley
- 2 X Onan Generators
























































































































































DISCLAIMER

Whilst every care has been taken in the preparation of these particulars, their accuracy is not guaranteed. They are intended as guides only and as such do not constitute a part of any contract. A prospective purchaser is advised to check all particulars and where appropriate and at his own expense to employ a qualified marine surveyor to carry out a survey and/or to have an engine trial conducted, which if conducted by us shall not imply any liability on our part. All dimensions, performance figures & range notes given are approximate and should be treated as a guide only. Pictures may be from a brochure or of a similar vessel. Engine hours shown are correct at the time of preparation of the particulars, but will vary with usage. Availability of specific vessels may be subject to change, we therefore recommend you call for confirmation. N.B. Ribs, dinghies, water toys and out-board engines are not included in the sale unless other wise stated.

+44 (0) 1305 766 504 SALES@JDYACHTS.COM © JD YACHTS 2002 - 2024. ALL RIGHTS RESERVED.



